



Introduction to PFM Financial Advisors LLC Independent Financial Advisory Services and Borrowing 101 for School District Capital Projects

November 15, 2023

Presented by: Zach Williard, *Managing Director*

PFM Financial Advisors LLC

100 Market Street Harrisburg, PA 17101 717.231.6265 pfm.com



What is an Independent Financial Advisor?

- In its simplest terms, an Independent Financial Advisor represents the Issuer's best interests throughout the entire process of any debt issuance
 - Selection of financing type (bond issue, bank loan etc.)
 - Method of sale (competitive, negotiated, hybrid, etc.)
 - Negotiations of interest rates, commissions, and loan provisions
 - Ultimate recommendation whether or not to proceed based on current market conditions
- PFM Financial Advisors LLC "PFM" has a <u>fiduciary</u> duty to the Issuer and no one else. Underwriters have no fiduciary duty to the Issuer.





PFM Financial Advisors LLC Overview t

PFM's #1 Rankings for 2022[‡]

<u>Type</u>

- Overall
- Tax-exempt
- Taxable
- Negotiated
- Bank Qualified
- New Money
- Refunding
- Variable Rate
- Private Placement

Sector

- Primary/ Secondary Education
- Transportation
- Public Power
- Water Sewer & Gas

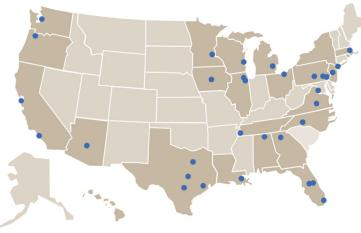
Region

- Pennsylvania
- Midwest
- Southeast
- West

Nation's #1 ranked Independent Financial Advisor ‡

Leading financial advisor to state and local governments in the nation and advised on over \$59 billion of bond issuance in 2022. [‡]





*According to PFM Internal Resources as of June 1, 2023

PFM's First Place Ranking Overall Long Term 1998 - 2022

	Par Amount (millions)	# of Transactions
2022	59,813	652
2021	71,889	951
2020	76,160	924
2019	76,313	1,005
2018	63,557	796
2017	84,286	928
2016	94,660	1,193
2015	81,973	1,042
2014	70,048	855
2013	68,045	824
2012	79,032	957
2011	56,072	804
2010	90,501	1,067
2009	87,986	984
2008	69,794	842
2007	65,301	779
2006	53,572	803
2005	51,123	979
2004	43,693	892
2003	46,013	961
2002	37,904	902
2001	35,111	905
2000	21,003	585
1999	12,265	410
1998	13,963	424
	Source: Ipre	90

[†] PFM Financial Advisors LLC and our former affiliate Public Financial Management, Inc. [‡]Ranked by Ipreo for calendar year 2022, based on principal amount



Pennsylvania Experience - Overall

• PFM has been the #1 ranked financial advisor in Pennsylvania for over 20 years [1]

• Our clients include a wide spectrum of small and large tax-exempt issuers across the Commonwealth

PFM advises on more debt issuances annually than any other financial advisor or underwriter

National Year Ending 2022 PFM vs. Underwriters

2022 Full Year Overall Long Term Municipal New Issues

PFM vs. Underwriter

Municipal Financial Advisory vs Underwriter Ranking

Full Credit to Each Financial Advisor; True Economics to Each Bookrunner Source: Ipreo # issues_\$ in millions

	# 133003	ψπημησιο			
PFM	652				59,813
BofA Securities	284			47,275	
JPMorgan	325			43,649	
Citigroup	168		32,409		
Morgan Stanley	218		27,887		
Wells Fargo Corp	167		23,992		
RBC Capital Mkts	349		22,534		
Jefferies	251	2	0,574		
Barclays Capital	76	18,	751		
Goldman Sachs	70	17,9	80		

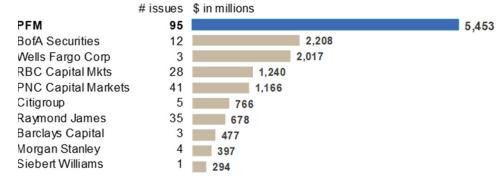
Pennsylvania Year Ending 2022 PFM vs. Underwriters

2022 Full Year Pennsylvania Long Term Municipal New Issues

PFM vs. Underwriter

Municipal Financial Advisoryvs Underwriter Ranking

Full Credit to Each Financial Advisor; True Economics to Each Bookrunner Source: Ipreo





PFM's Dedicated Pricing Group

- PFM is among the most active participants in the municipal market. PFM's advisory volume compares favorably with the volume of the top underwriters in the municipal bond industry
- PFM works solely as a financial advisor and does not underwrite bonds. As a result, we can offer the District the benefits of unrivaled levels of participation, preparation, strategy and advocacy

PFM

JPMorgan

Citigroup

BofA Securities

RBC Capital Mkts

Morgan Stanley

Barclays Capital

Wells Fargo Corp

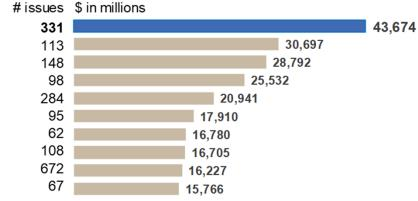
Stifel Nicolaus

Goldman Sachs

PFM Pricing Group

- Constant access to market information and trends
- Leverage our national footprint and firm-wide knowledge
- Professional peer-to-peer relationships with underwriting desks to facilitate pricing negotiations

2022 Full Year Negotiated Long Term Municipal New Issues PFM vs. Underwriter Municipal Financial Advisory vs Underwriter Ranking Full Credit to Each Financial Advisor; True Economics to Each Bookrunner Source: Ipreo





PFM's Dedicated Pricing Group

- PFM's Pricing Group:
 - Provides centralized access to market information and trends
 - Leverages our knowledge firm-wide for our clients' benefit
 - Cultivates professional peer-to-peer relationships with underwriting desks
- PFM utilizes is an in-house proprietary pricing database that contains detailed pricing information of every single bond issue that has priced in Pennsylvania year to date.
 - This includes both PFM advised, and non-PFM advised bond transactions





Borrowing 101 for School District Capital Projects



Ways to Fund Projects

Capital projects can be financed a multitude of ways:

- From operations (revenues and expenditures)
 - Typically smaller maintenance type projects ("pay-go projects")
- Cash reserve funds
- Local government debt
 - Bonds (most common)
 - Bank loans
 - Bond pools
- Grants
- Donations/fundraisers



Typical Characteristics of School District Debt

- School districts typically issue debt in the form of municipal bonds
- Typically issued for new money or refunding purposes
- Most frequently issued on a tax-exempt basis
- Can be fixed or variable rate
- Typically has final maturities up to 30 years
- Typically issued with a general obligation pledge (full faith, credit and taxing power)
- Issued by the School District itself, although sometimes can be issued through a conduit authority (State Public School Building Authority or other local authority)



Types of Debt Available

- Public bond issues
 - Most common form of financing typically fixed rate
 - Requires most amount of financing team members but may often result in lowest cost
- Private bank loans or private placements
 - Most common for smaller principal size or shorter final maturities
 - Smaller amount of financing team members
 - Can be fixed or variable rate, but fixed rates may not be available for full term
- Bond pools
 - Pool of smaller issuers grouping together for economies of scale
 - Offers both fixed and variable rates
 - May have exposure to interest rate swaps
 - Examples include the Emmaus Bond Pool and the Delaware Valley Regional Finance Authority



What is a Referendum?

- With the passage of Act 1 in 2006, school districts are now limited in the amount they can raise real estate taxes annually. If a District wants to increase taxes, over and above that index it may need to seek voter approval.
 - There are two types of referenda available to Districts, a Debt Act Referendum (Electoral Debt) and an Act 1 Referendum
 - <u>Debt Act Referendum (Electoral Debt</u>): Voters vote on debt service millage for specific project
 - <u>Act 1 Referendum</u>: Voters vote on property tax increase beyond the Index not specific project

Given the current assumptions the project for a new high school or to renovate the existing building
the District would not require a Debt Act or an Act 1 Referendum.

• The District is well within its legal borrowing capacity (approximately \$300+ million)

The District's future budget projects indicate that it can fit the borrowing in under the Act 1 limit over future budget years



Sample Financing Team Members (1 of 2)

Issuer	- Typically a local government, higher education institution, or municipal authority issuing debt to provide funding for capital projects or refinancing existing debt.
pfm Independent Financial Advisor	- Represents financial interests of Issuer when it comes to pricing and negotiations with Underwriter, including interest rates, call date provisions and other structuring considerations.
Underwriter	 Markets and sells bonds to investors who seek the highest return available. Receives an upfront fee that is directly related to the principal amount of the bonds. Selected via competitive or negotiated process
Investors	 Ultimate providers of funding for Issuer's bond issue. Seeks highest interest rates available in the market. Includes both retail and institutional investors (insurance companies, hedge funds, etc.)



Sample Financing Team Members (2 of 2)

Bond Counsel & Solicitor	 Drafts all legal documents relating to bond issue. Provides tax-exempt opinion for bondholders. Handles submission of approval documents to DCED.
Paying Agent/ Trustee	- Handles debt service payments from Issuer to investors. - Typically charges a small annual fee per bond issue for service.
Rating Agency	 Provides public rating of Issuer for investors. Typically requires a brief rating call with the Issuer's administration to discuss Issuer's finances and demographics.
Bond Insurance (if applicable)	 Provides insurance policy on debt service payments for bondholders in the event the Issuer were to default. Receives an upfront fee in an amount that is a percentage of the total debt service on the bonds.



Credit Ratings

- The majority of bond issues in the capital markets have credit ratings from one or more of the three major credit rating agencies
- Standard & Poor's, Moody's or Fitch
- Typically in Pennsylvania, Moody's and Standard and Poor's are the most common ratings for a local government
- Pennsbury School District is currently rated Aa3 by Moody's

MOODY'S DESCRIPTION OF RATINGS Investment Grade Aaa Strongest Aa1/Aa2/Aa3 Very Strong A1/A2/A3 Above-Average Baa1/Baa2/Baa3 Average Below Investment Grade Ba1/Ba2/Ba3 Below-Average B1/B2/B3 Weak Caa1/Caa2/Caa3 Very Weak Ca Extremely Weak С Weakest

S&P DESCRIPTION OF RATINGS				
. de	AAA	Strongest		
Investment Grade	AA+/AA/AA-	Very Strong		
vestne	A+/A/A-	Above-Average		
111	BBB+/BBB/BBB-	Average		
de	BB+/BB/BB-	Below-Average		
antGra	B+/B/B-	Weak		
vestme.	CCC+/CCC/CCC-	Very Weak		
Below Investment Grade	СС	Extremely Weak		
Be	С	Weakest		



Internal Revenue Code

- Federal law that governs tax-exempt financing
- Law exists because of ability to borrow funds at a tax-exempt rate and invest at a higher taxable rate – arbitrage
- Primary restrictions
 - Purpose: capital project or qualified refinancing
 - Borrowing term can't exceed project useful life
 - Must reasonably expect to spend bond proceeds within 3 years
 - Arbitrage limitations
 - o If \$15 million or less issued in a calendar year, arbitrage can be kept ("Small Issuer Exemption")
 - If \$15 million exceeded spending restrictions to keep arbitrage
- Bank Qualification If \$10 million or less issued per calendar year
 - Bank Qualified Interest Rates are typically lower
 - 5 year call feature available



State Regulations

- In Pennsylvania, borrowing regulations at the state level are governed by the Local Government Unit Debt Act (LGUDA)
 - Enforced by the Department of Community & Economic Development (DCED)
- Efforts to comply with LGUDA typically led by Bond Counsel and include:
 - Filing and approval process with DCED
 - Approved use of proceeds within LGUDA
 - Advertising requirements for incurring non-electoral debt
 - Level or declining overall debt service
 - Issuer is within legal borrowing capacity (225% of the 3 year average of net revenues depending on borrowing legal structure)



Disclosures

PFM is the marketing name for a group of affiliated companies providing a range of services. All services are provided through separate agreements with each company. This material is for general information purposes only and is not intended to provide or give a specific recommendation. Financial advisory services are provided by PFM Financial Advisors LLC which is a registered municipal advisor with the Securities and Exchange Commission (SEC) and the Municipal Securities Rulemaking Board (MSRB) under the Dodd-Frank Act of 2010. Swap advisory services are provided by PFM Swap Advisors LLC which is registered as a municipal advisor with both the MSRB and SEC, a commodity trading advisor with the Commodity Futures Trading Commission, and a member of the National Futures Association. Consulting services are provided through PFM Group Consulting LLC. PFM financial modeling platform for strategic forecasting is provided through PFM Solutions LLC. For more information regarding PFM's services or entities, please visit <u>www.pfm.com.</u>

The information and any analyses contained in this presentation are taken from, or based upon, information obtained from the recipient or from publicly available sources, the completeness and accuracy of which has not been independently verified, and cannot be assured by PFM. The information and any analyses in these materials reflect prevailing conditions and PFM's views as of this date, all of which are subject to change. To the extent projections and financial analyses are set forth herein, they may be based on estimated financial performance prepared by or in consultation with the recipient and are intended only to suggest reasonable ranges of results. Opinions, results, and data presented are not indicative of future performance. Actual rates may vary based upon market conditions at the time of pricing. The printed presentation is incomplete without reference to the oral presentation or other written materials that supplement it. To the extent permitted by applicable law, no employee or officer of PFM's financial advisory business, nor any of PFM's affiliated companies, accept any liability whatsoever for any direct or consequential loss arising from negligence or from any use of this presentation or its contents. Any municipal financial product or financial strategy referenced may involve significant risks, including, but not limited to: market, interest rate, or credit risk, and may not be suitable for all clients. The ultimate decision to proceed with any transaction rest solely with the client.

Thank You

